# Performance curves:

UTS 65-40-200

CDR POMPE S.p.A.

## Impeller

| Type: | Max. Ø: | Min. Ø: | Sel. Ø: | Outlet width: | Bearing bracket: |
|---|---|---|---|---|---|
| **Closed** | **212 [mm]** | **179 [mm]** | **0 [mm]** | **0 [mm]** | |

## Operating data

| Speed: | Frequency: | Duty point: | | Suction port: | Discharge port: |
|---|---|---|---|---|---|
| **1450 [rpm]** | | Q= **0,0 [m³/h]** | H= **0,0 [m]** | **65 [mm]** | **40 [mm]** |

Power data referred to: Water; 1,000 [kg/dm³]; 20,0 [ýC]

Curve number: UTS65-40-20014

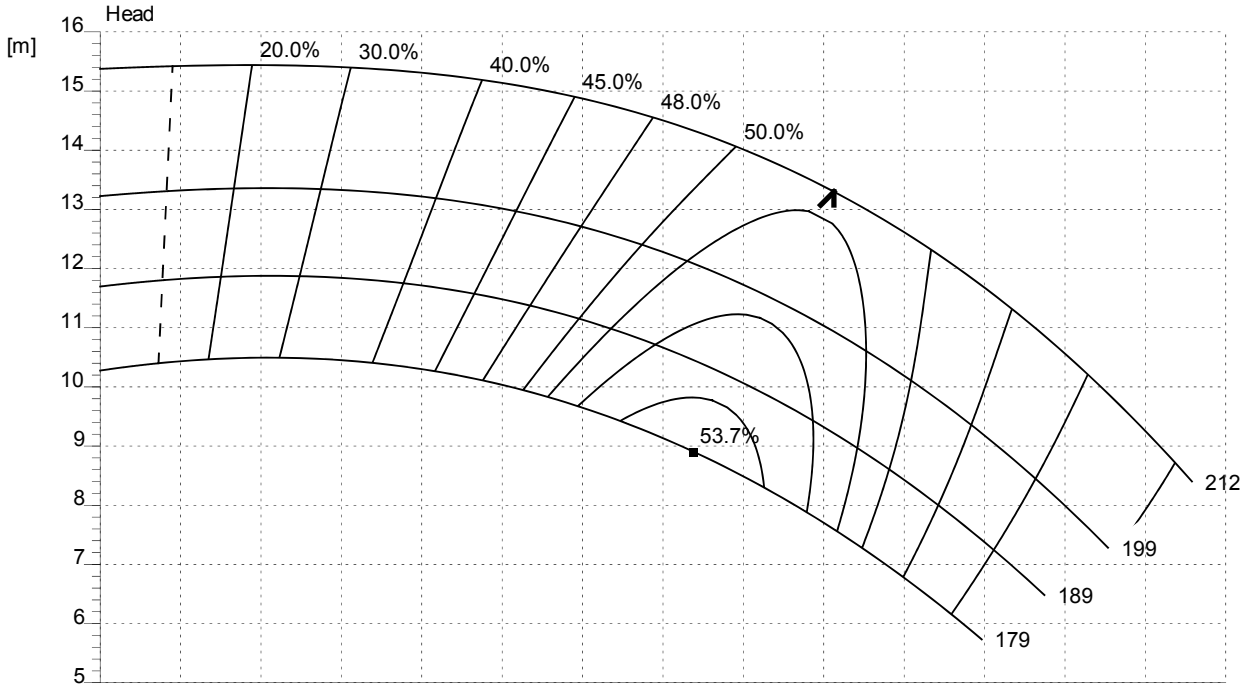


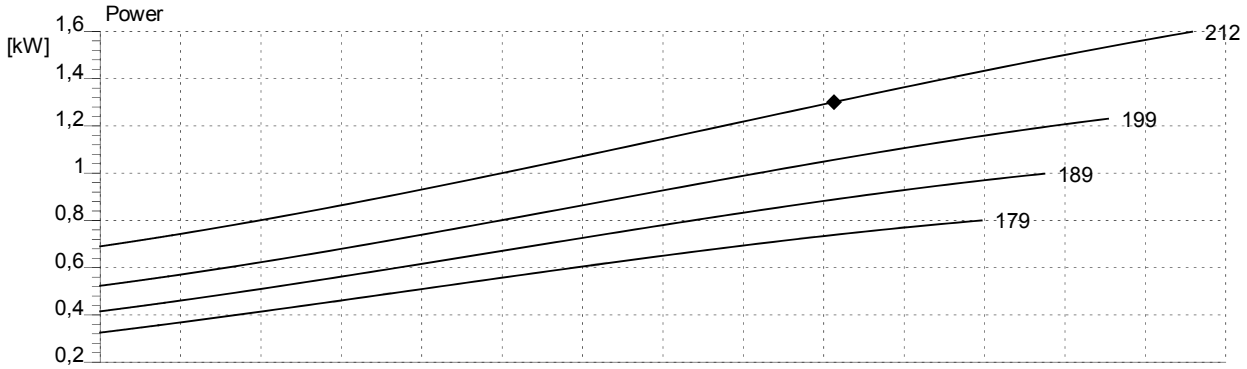


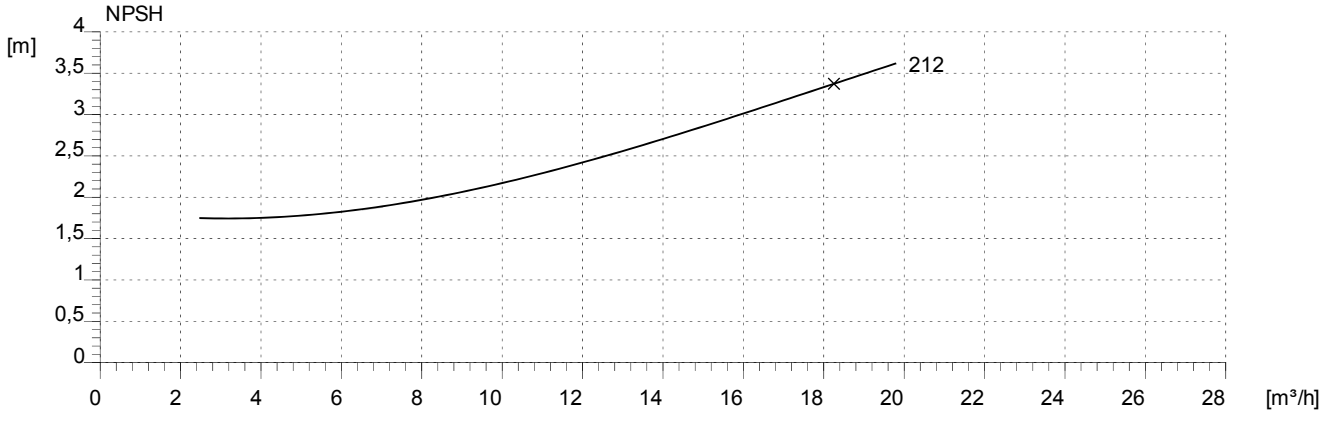


| Project: | Project no.: | Created by: | Date: |
|---|---|---|---|
| | | | **2005-10-04** |